### 3.0mmx1.0 mm RIGHT ANGLE SMD CHIP LED LAMP

Part Number: KPA-3010ZGC

Green



ATTENTION OBSERVE PRECAUTIONS FOR HANDLING ELECTROSTATIC DISCHARGE SENSITIVE DEVICES

#### **Features**

- 3.0mmx1.0mm right angle SMT LED, 2.0mm thickness.
- Low power consumption.
- Wide viewing angle.
- Ideal for back light and indicator.
- Various colors and lens types available.
- Package : 2000pcs / reel.
- Moisture sensitivity level : level 3.
- Tinned pads for improved solderability.
- RoHS compliant.

#### Description

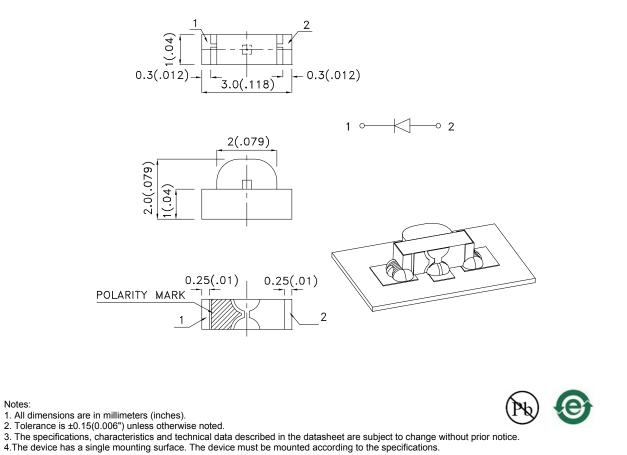
The Green source color devices are made with InGaN on Sapphire Light Emitting Diode.

Static electricity and surge damage the LEDS.

It is recommended to use a wrist band or anti-electrostatic glove when handling the LEDs.

All devices, equipment and machinery must be electrically grounded.

#### **Package Dimensions**



**REV NO: V.9B CHECKED: Allen Liu**  DATE: MAY/03/2012 DRAWN: D.M.Su

PAGE: 1 OF 5 ERP: 1203003793

### Selection Guide

Part No.	Dice	Lens Type	IV (mcd) [2] @ 20mA		Viewing Angle [1]
			Min.	Тур.	201/2
KPA-3010ZGC	Green (InGaN)	Water Clear	200	400	120°

Notes:

1. 01/2 is the angle from optical centerline where the luminous intensity is 1/2 of the optical peak value.
Luminous intensity/ luminous Flux: +/-15%.

3. Luminous intensity value is traceable to the CIE127-2007 compliant national standards.

#### Electrical / Optical Characteristics at TA=25°C

Symbol	Parameter	Device	Тур.	Max.	Units	Test Conditions
λpeak	Peak Wavelength	Green	515		nm	I⊧=20mA
λD [1]	Dominant Wavelength	Green	525		nm	I⊧=20mA
Δλ1/2	Spectral Line Half-width	Green	30		nm	I⊧=20mA
С	Capacitance	Green	45		pF	VF=0V;f=1MHz
Vf [2]	Forward Voltage	Green	3.3	4.1	V	I⊧=20mA
IR	Reverse Current	Green		50	uA	VR=5V

Notes:

1.Wavelength: +/-1nm. 2. Forward Voltage: +/-0.1V.

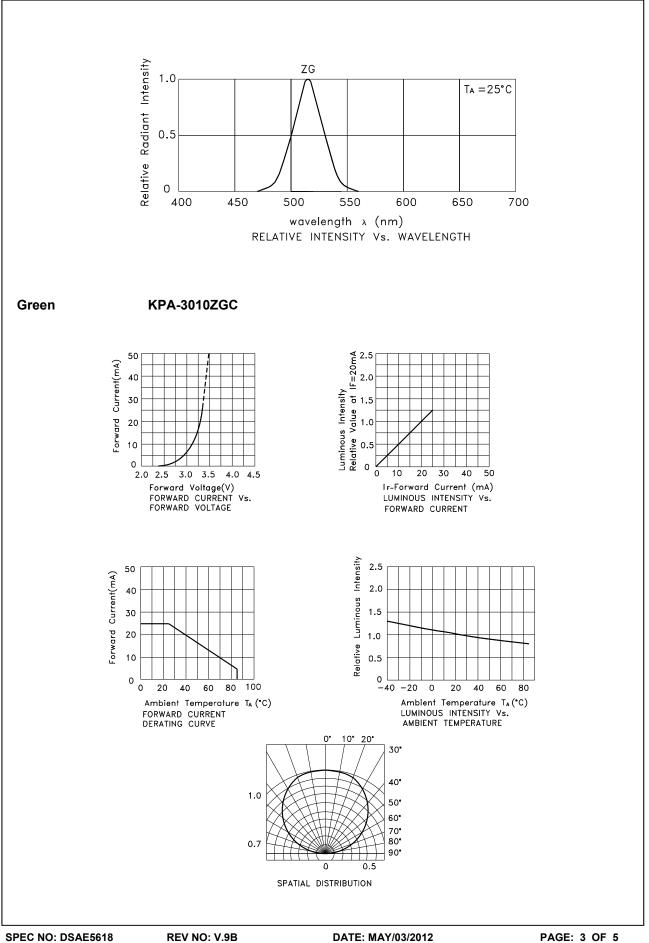
3. Wavelength value is traceable to the CIE127-2007 compliant national standards.

#### Absolute Maximum Ratings at TA=25°C

Parameter	Green	Units	
Power dissipation	102.5	mW	
DC Forward Current	25	mA	
Peak Forward Current [1]	150	mA	
Reverse Voltage	5	V	
Operating Temperature	-40°C To +85°C		
Storage Temperature	-40°C To +85°C		

Note:

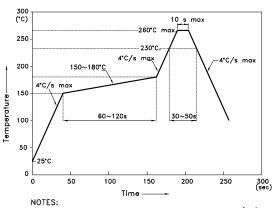
1. 1/10 Duty Cycle, 0.1ms Pulse Width.



### KPA-3010ZGC

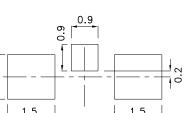
Reflow soldering is recommended and the soldering profile is shown below. Other soldering methods are not recommended as they might cause damage to the product.

Reflow Soldering Profile For Lead-free SMT Process.

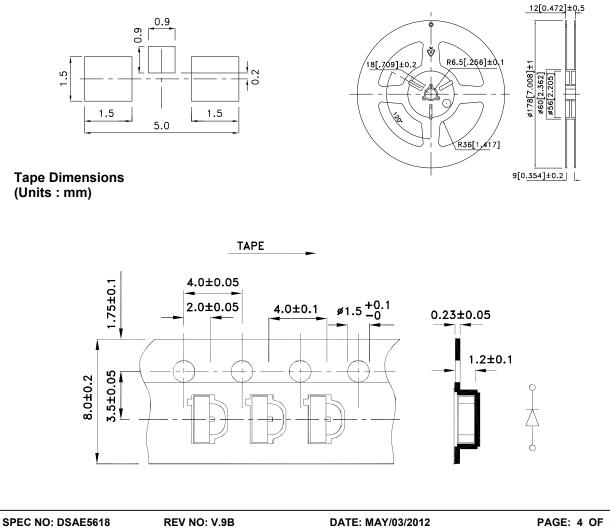


NOTES: 1.We recommend the reflow temperature 245°C(+/-5°C).The maximum soldering temperature should be limited to 260°C. 2.Don't cause stress to the epoxy resin while it is exposed to high temperature. 3.Number of reflow process shall be 2 times or less.

**Recommended Soldering Pattern** (Units : mm; Tolerance: ± 0.1)







**CHECKED: Allen Liu** 

DATE: MAY/03/2012 DRAWN: D.M.Su

PAGE: 4 OF 5 ERP: 1203003793

