

### SUBMINIATURE SOLID STATE LAMP

Part Number: KM2520VBC-D01 Blue



**ATTENTION** OBSERVE PRECAUTIONS FOR HANDLING **ELECTROSTATIC** DISCHARGE SENSITIVE **DEVICES** 

### **Features**

- Subminiature package.
- Long life solid state reliability.
- Low package profile.
- Moisture sensitivity level : level 3.
- RoHS compliant.

### Description

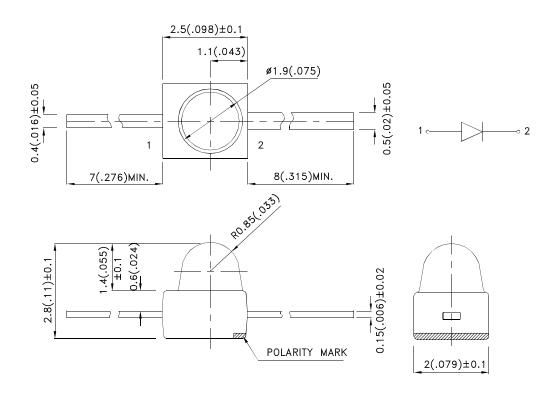
The Blue source color devices are made with InGaN Light Emitting Diode.

Static electricity and surge damage the LEDS.

It is recommended to use a wrist band or anti-electrostatic glove when handling the LEDs.

All devices, equipment and machinery must be electrically grounded.

## **Package Dimensions**



- 1. All dimensions are in millimeters (inches).
- 2. Tolerance is  $\pm 0.25(0.01")$  unless otherwise noted.
- Lead spacing is measured where the leads emerge from the package.
   The specifications, characteristics and technical data described in the datasheet are subject to change without prior notice.

SPEC NO: DSAK7289 **REV NO: V.2B** DATE: APR/01/2013 PAGE: 1 OF 4 APPROVED: WYNEC **CHECKED: Allen Liu** DRAWN: F.Cui ERP: 1202002547

# Kingbright

## **Selection Guide**

Part No.	Dice	Lens Type	lv (mcd) [2] @ 20mA		Viewing Angle [1]
		,	Min.	Тур.	201/2
KM2520VBC-D01	Blue (InGaN)	Water Clear	1000	1600	20°

- 1.  $\theta$ 1/2 is the angle from optical centerline where the luminous intensity is 1/2 of the optical peak value.
- Luminous intensity/ luminous Flux: +/-15%.
   Luminous intensity value is traceable to the CIE127-2007 compliant national standards.

## Electrical / Optical Characteristics at TA=25°C

Symbol	Parameter	Device	Тур.	Max.	Units	Test Conditions
λpeak	Peak Wavelength	Blue	465		nm	IF=20mA
λD [1]	Dominant Wavelength	Blue	470		nm	IF=20mA
Δλ1/2	Spectral Line Half-width	Blue	22		nm	I=20mA
С	Capacitance	Blue	100		pF	VF=0V;f=1MHz
VF [2]	Forward Voltage	Blue	3.3	4	V	I=20mA
IR	Reverse Current	Blue		50	uA	VR = 5V

- 1.Wavelength: +/-1nm.
- Forward Voltage: +/-0.1V.
   Wavelength value is traceable to the CIE127-2007 compliant national standards.

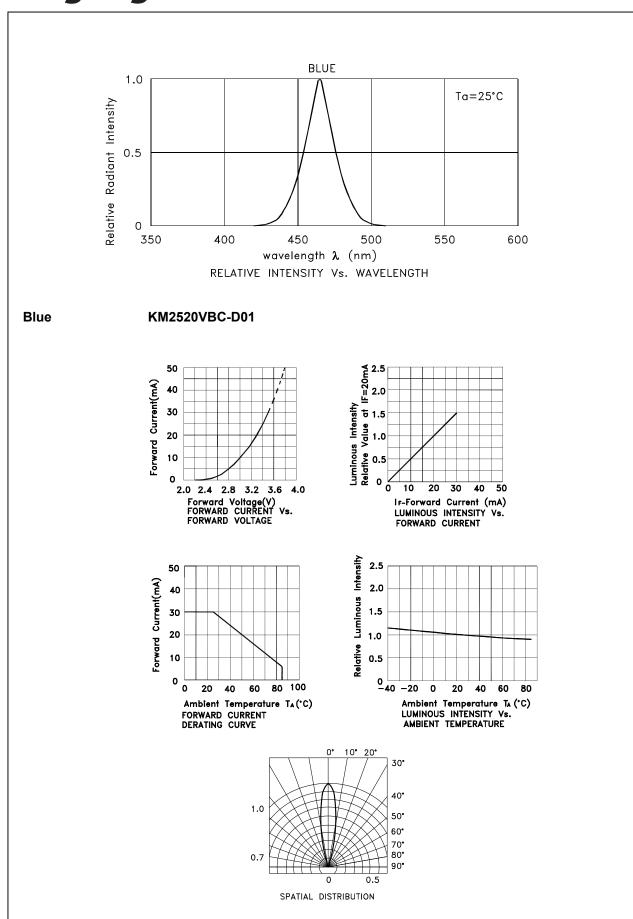
## Absolute Maximum Ratings at TA=25°C

Parameter	Blue	Units		
Power dissipation	120	mW		
DC Forward Current	30	mA		
Peak Forward Current [1]	100	mA		
Reverse Voltage	5	V		
Operating/Storage Temperature	-40°C To +85°C			
Lead Solder Temperature [2]	260°C For 3 Seconds			
Lead Solder Temperature [3]	260°C For 5 Seconds			

- 1. 1/10 Duty Cycle, 0.1ms Pulse Width.
- 2. 2mm below package base.
   5mm below package base.

SPEC NO: DSAK7289 **REV NO: V.2B** DATE: APR/01/2013 PAGE: 2 OF 4 APPROVED: WYNEC **CHECKED: Allen Liu** DRAWN: F.Cui ERP: 1202002547

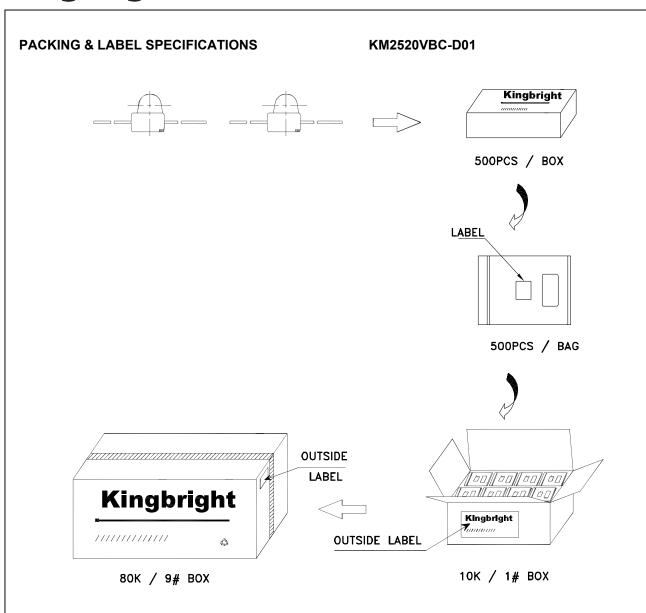
# **Kingbright**

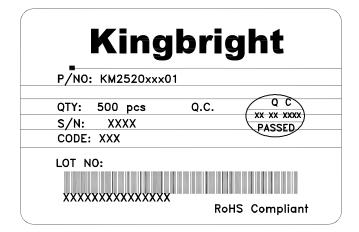


SPEC NO: DSAK7289 REV NO: V.2B DATE: APR/01/2013 PAGE: 3 OF 4

APPROVED: WYNEC CHECKED: Allen Liu DRAWN: F.Cui ERP: 1202002547

## **Kingbright**





Detailed application notes are listed on our website. http://www.kingbright.com/application\_notes

SPEC NO: DSAK7289 APPROVED: WYNEC REV NO: V.2B CHECKED: Allen Liu DATE: APR/01/2013 DRAWN: F.Cui PAGE: 4 OF 4 ERP: 1202002547