

SOT-23 SURFACE MOUNT LED LAMP

Part Number: KM-23YC-F

Yellow

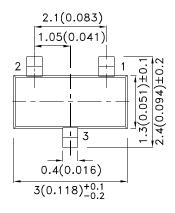
Features

- SOT-23 package surface mount LED lamp.
- Low power consumption.
- Long life solid state reliability.
- Package: 2000pcs / reel.
- Moisture sensitivity level : level 3.
- RoHS compliant.

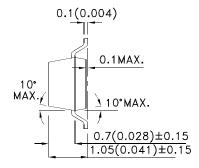
Description

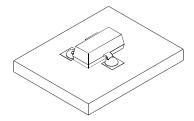
The Yellow source color devices are made with Gallium Arsenide Phosphide on Gallium Phosphide Yellow Light Emitting Diode.

Package Dimensions



- 1 ANODE
- 2 N.C.
- 3 CATHODE





Notes:

APPROVED: WYNEC

- All dimensions are in millimeters (inches).
 Tolerance is ±0.25(0.01") unless otherwise noted.
- 3. Lead spacing is measured where the lead emerge from the package.
- 4. The specifications, characteristics and technical data described in the datasheet are subject to change without prior notice.

DRAWN: Y.Liu

5. The device has a single mounting surface. The device must be mounted according to the specifications.

DATE: APR/12/2013 SPEC NO: DSAD0265 **REV NO: V.10B**

CHECKED: Allen Liu

PAGE: 1 OF 5 ERP: 1202000108

Selection Guide

Part No.	Dice	Lens Type	lv (mcd) [2] @ 20mA		Viewing Angle [1]
		,,	Min.	Тур.	201/2
KM-23YC-F	Yellow (GaAsP/GaP)	Water Clear	3	8	140°

- 1. θ 1/2 is the angle from optical centerline where the luminous intensity is 1/2 of the optical peak value.
- Luminous intensity/ luminous Flux: +/-15%.
 Luminous intensity value is traceable to the CIE127-2007 compliant national standards.

Electrical / Optical Characteristics at TA=25°C

Symbol	Parameter	Device	Тур.	Max.	Units	Test Conditions
λpeak	Peak Wavelength	Yellow	590		nm	IF=20mA
λD [1]	Dominant Wavelength	Yellow	588		nm	IF=20mA
Δλ1/2	Spectral Line Half-width	Yellow	35		nm	IF=20mA
С	Capacitance	Yellow	20		pF	VF=0V;f=1MHz
VF [2]	Forward Voltage	Yellow	2.1	2.5	V	I==20mA
lr	Reverse Current	Yellow		10	uA	VR=5V

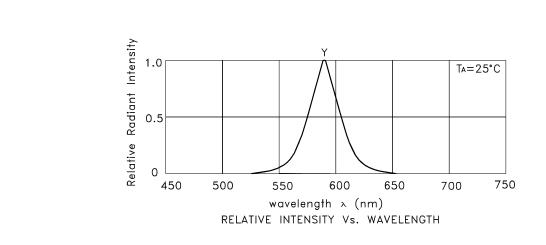
- Nwavelength: +/-1nm.
 Forward Voltage: +/-0.1V.
 Wavelength value is traceable to the CIE127-2007 compliant national standards.

Absolute Maximum Ratings at TA=25°C

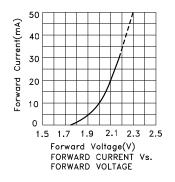
Absolute maximum Natings at 1A-20 0				
arameter Yellow		Units		
Power dissipation	75	mW		
DC Forward Current	30	mA		
Peak Forward Current [1]	140	mA		
Reverse Voltage	5	V		
Operating Temperature	-40°C To +85°C			
Storage Temperature	-40°C To +85°C			

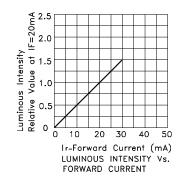
1. 1/10 Duty Cycle, 0.1ms Pulse Width.

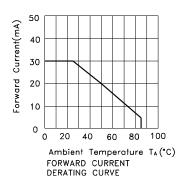
SPEC NO: DSAD0265 REV NO: V.10B DATE: APR/12/2013 PAGE: 2 OF 5 APPROVED: WYNEC **CHECKED: Allen Liu** DRAWN: Y.Liu ERP: 1202000108

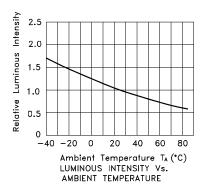


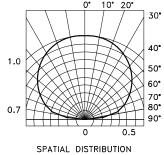
Yellow KM-23YC-F











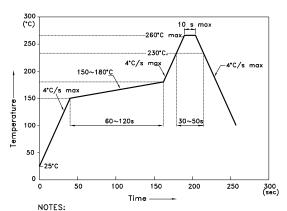
 SPEC NO: DSAD0265
 REV NO: V.10B
 DATE: APR/12/2013
 PAGE: 3 OF 5

 APPROVED: WYNEC
 CHECKED: Allen Liu
 DRAWN: Y.Liu
 ERP: 1202000108

KM-23YC-F

Reflow soldering is recommended and the soldering profile is shown below. Other soldering methods are not recommended as they might cause damage to the product.

Reflow Soldering Profile For Lead-free SMT Process.



- NOTES:

 1.We recommend the reflow temperature 245°C(+/-5°C). The maximum soldering temperature should be limited to 260°C.

 2.Don't cause stress to the epoxy resin while it is exposed to high temperature.

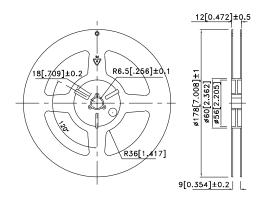
 3.Number of reflow process shall be 2 times or less.

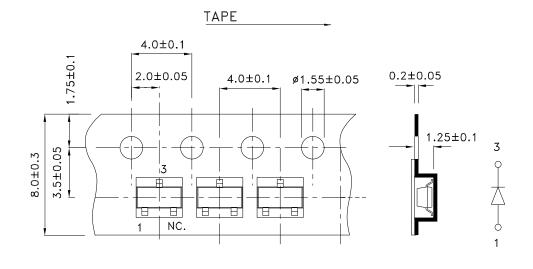
Recommended Soldering Pattern (Units: mm; Tolerance: ± 0.1)

1.0

Tape Dimensions (Units: mm)

Reel Dimension

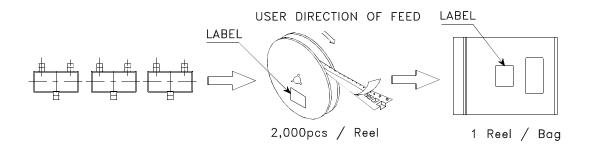


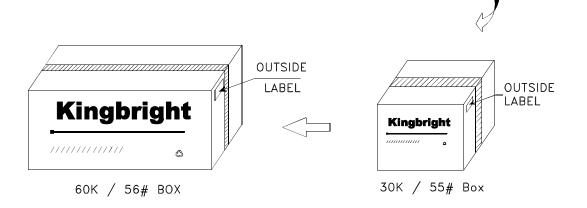


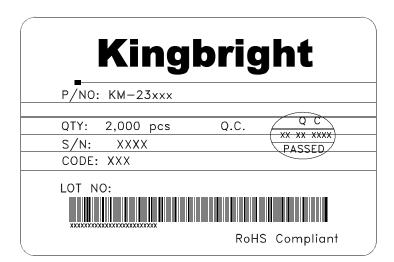
SPEC NO: DSAD0265 **REV NO: V.10B DATE: APR/12/2013** PAGE: 4 OF 5 **APPROVED: WYNEC CHECKED: Allen Liu** DRAWN: Y.Liu ERP: 1202000108

PACKING & LABEL SPECIFICATIONS

KM-23YC-F







Detailed application notes are listed on our website. http://www.kingbright.com/application notes

SPEC NO: DSAD0265 APPROVED: WYNEC REV NO: V.10B CHECKED: Allen Liu DATE: APR/12/2013 DRAWN: Y.Liu PAGE: 5 OF 5 ERP: 1202000108