

1.6x1.5mm BI-COLOR SMD CHIP LED LAMP



ATTENTION OBSERVE PRECAUTIONS FOR HANDLING ELECTROSTATIC DISCHARGE SENSITIVE

DEVICES

Part Number: KPTB-1615SURKQBDC

Hyper Red

Features

- 1.6mmx1.5mm SMT LED, 0.7mm thickness.
- Low power consumption.
- Wide viewing angle.
- Ideal for backlight and indicator.
- Various colors and lens types available.
- Package: 2000pcs / reel.
- Moisture sensitivity level : level 3.
- RoHS compliant.

Description

The Hyper Red source color devices are made with Al-GaInP on GaAs substrate Light Emitting Diode.

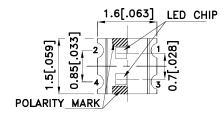
The Blue source color devices are made with InGaN Light Emitting Diode.

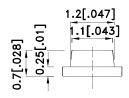
Static electricity and surge damage the LEDS.

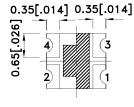
It is recommended to use a wrist band or anti-electrostatic glove when handling the LEDs.

All devices, equipment and machinery must be electrically grounded.

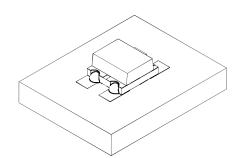
Package Dimensions











- 1. All dimensions are in millimeters (inches).
- 2. Tolerance is ±0.2(0.008") unless otherwise noted.
- The specifications, characteristics and technical data described in the datasheet are subject to change without prior notice.
 The device has a single mounting surface. The device must be mounted according to the specifications.

PAGE: 1 OF 6 SPEC NO: DSAE7932 **REV NO: V.7A** DATE: MAR/26/2013 APPROVED: WYNEC CHECKED: Allen Liu DRAWN: Y.Liu ERP: 1203004008

Selection Guide

Part No.	Dice	Lens Type	lv (mcd) [2] @ 20mA		Viewing Angle [1]
		-	Min.	Тур.	201/2
KPTB-1615SURKQBDC	Hyper Red (AlGaInP)	Water Clear	120	200	- 120°
			*40	*80	
	Blue (InGaN)		40	80	
			*40	*80	

- Notes:
 1. 01/2 is the angle from optical centerline where the luminous intensity is 1/2 of the optical peak value.
 2. Luminous intensity/ luminous Flux: +/-15%.

 * Luminous intensity value is traceable to the CIE127-2007 compliant national standards.

Electrical / Optical Characteristics at TA=25°C

Symbol	Parameter	Device	Тур.	Max.	Units	Test Conditions
λpeak	Peak Wavelength	Hyper Red Blue	645 460		nm	IF=20mA
λD [1]	Dominant Wavelength	Hyper Red Blue	630 465		nm	IF=20mA
Δλ1/2	Spectral Line Half-width	Hyper Red Blue	28 25		nm	IF=20mA
С	Capacitance	Hyper Red Blue	35 100		pF	VF=0V;f=1MHz
VF [2]	Forward Voltage	Hyper Red Blue	1.95 3.3	2.5 4	V	IF=20mA
lr	Reverse Current	Hyper Red Blue		10 50	uA	V _R = 5V

Notes:

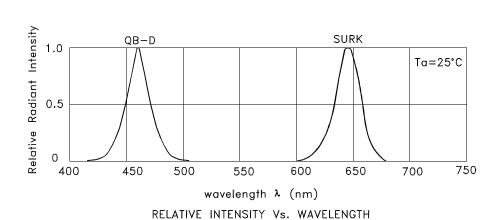
- 1.Wavelength: +/-1nm.
- Forward Voltage: +/-0.1V.
 Wavelength value is traceable to the CIE127-2007 compliant national standards.

Absolute Maximum Ratings at TA=25°C

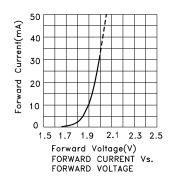
Parameter	Hyper Red	Blue	Units		
Power dissipation	75	120	mW		
DC Forward Current	30	30	mA		
Peak Forward Current [1]	185	150	mA		
Reverse Voltage		V			
Operating Temperature	-40°C To +85°C				
Storage Temperature	-40°C To +85°C				

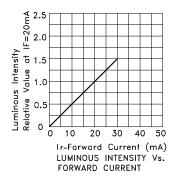
Note: 1. 1/10 Duty Cycle, 0.1ms Pulse Width.

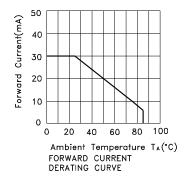
SPEC NO: DSAE7932 **REV NO: V.7A** DATE: MAR/26/2013 PAGE: 2 OF 6 APPROVED: WYNEC **CHECKED: Allen Liu** DRAWN: Y.Liu ERP: 1203004008

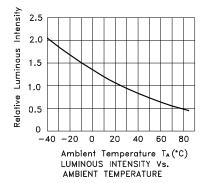


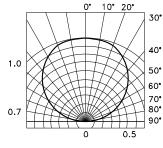
KPTB-1615SURKQBDC Hyper Red







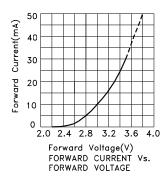


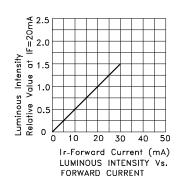


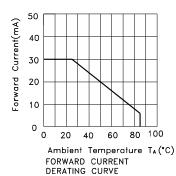
SPATIAL DISTRIBUTION

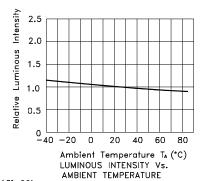
SPEC NO: DSAE7932 REV NO: V.7A DATE: MAR/26/2013 PAGE: 3 OF 6
APPROVED: WYNEC CHECKED: Allen Liu DRAWN: Y.Liu ERP: 1203004008

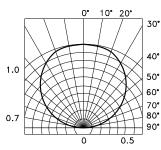
Blue











SPATIAL DISTRIBUTION

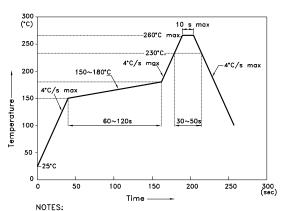
 SPEC NO: DSAE7932
 REV NO: V.7A
 DATE: MAR/26/2013
 PAGE: 4 OF 6

 APPROVED: WYNEC
 CHECKED: Allen Liu
 DRAWN: Y.Liu
 ERP: 1203004008

KPTB-1615SURKQBDC

Reflow soldering is recommended and the soldering profile is shown below. Other soldering methods are not recommended as they might cause damage to the product.

Reflow Soldering Profile For Lead-free SMT Process.



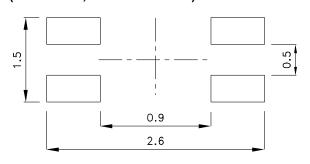
- NOTES:

 1.We recommend the reflow temperature 245°C(+/-5°C). The maximum soldering temperature should be limited to 260°C.

 2.Don't cause stress to the epoxy resin while it is exposed to high temperature.

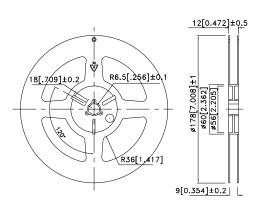
 3.Number of reflow process shall be 2 times or less.

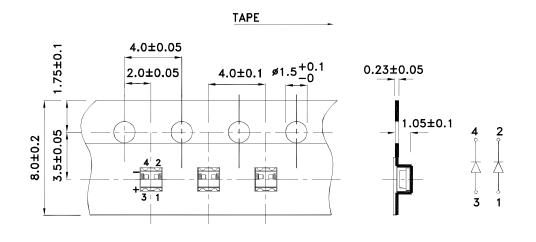
Recommended Soldering Pattern (Units: mm; Tolerance: ± 0.1)



Tape Dimensions (Units: mm)

Reel Dimension

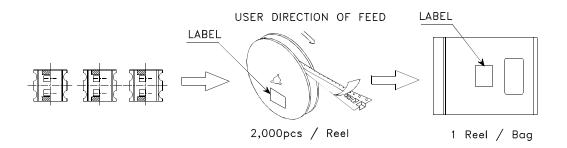


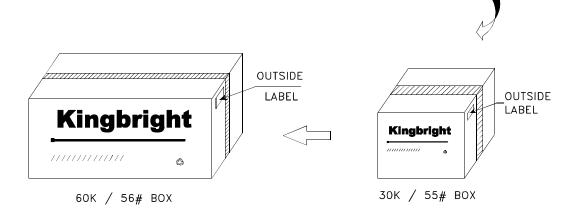


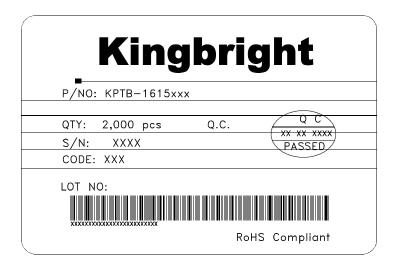
SPEC NO: DSAE7932 **REV NO: V.7A DATE: MAR/26/2013** PAGE: 5 OF 6 **APPROVED: WYNEC CHECKED: Allen Liu** DRAWN: Y.Liu ERP: 1203004008

PACKING & LABEL SPECIFICATIONS

KPTB-1615SURKQBDC







Detailed application notes are listed on our website. http://www.kingbright.com/application notes

SPEC NO: DSAE7932 APPROVED: WYNEC REV NO: V.7A CHECKED: Allen Liu DATE: MAR/26/2013 DRAWN: Y.Liu PAGE: 6 OF 6 ERP: 1203004008