

3.8x2.0mm DOME LENS SMD CHIP LED LAMP

ATTENTION OBSERVE PRECAUTIONS FOR HANDLING **ELECTROSTATIC** DISCHARGE

SENSITIVE DEVICES

Part Number: KPED-3820ZGC-G Green

Features

- 3.8mmx2.0mm SMT LED, 3.2mm thickness.
- Low power consumption.
- Ideal for backlight and indicator.
- Various colors and lens types available.
- Package: 500pcs / reel.
- Moisture sensitivity level : level 3.
- RoHS compliant.

Description

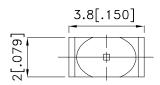
The Green source color devices are made with InGaN Light Emitting Diode.

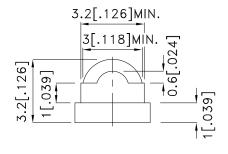
Static electricity and surge damage the LEDS.

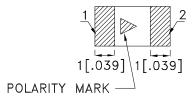
It is recommended to use a wrist band or anti-electrostatic glove when handling the LEDs.

All devices, equipment and machinery must be electrically grounded.

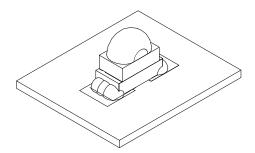
Package Dimensions











- 1. All dimensions are in millimeters (inches).
- 2. Tolerance is $\pm 0.2(0.008")$ unless otherwise noted.
- The specifications, characteristics and technical data described in the datasheet are subject to change without prior notice.
 The device has a single mounting surface. The device must be mounted according to the specifications.

SPEC NO: DSAJ9260 **REV NO: V.4B DATE: MAR/18/2013** PAGE: 1 OF 5 APPROVED: WYNEC **CHECKED: Allen Liu** DRAWN: Y.Liu ERP: 1203010181

Selection Guide

Part No.	Dice	Lens Type	lv (mcd) [2] @ 20mA		Viewing Angle [1]
			Min.	Тур.	201/2
KPED-3820ZGC-G	Green (InGaN)	Water Clear	1900	2700	60°(H) 35°(V)

Notes:

- 1. 01/2 is the angle from optical centerline where the luminous intensity is 1/2 of the optical peak value.
 2. Luminous intensity/ luminous Flux: +/-15%.
 3. Luminous intensity value is traceable to the CIE127-2007 compliant national standards.

Electrical / Optical Characteristics at TA=25°C

Symbol	Parameter	Device	Тур.	Max.	Units	Test Conditions
λpeak	Peak Wavelength	Green	520		nm	IF=20mA
λD [1]	Dominant Wavelength	Green	525		nm	IF=20mA
Δλ1/2	Spectral Line Half-width	Green	35		nm	IF=20mA
С	Capacitance	Green	100		pF	VF=0V;f=1MHz
VF [2]	Forward Voltage	Green	3.2	4	V	IF=20mA
lr	Reverse Current	Green		50	uA	V _R =5V

- Notes: 1.Wavelength: +/-1nm. 2. Forward Voltage: +/-0.1V.
- 3. Wavelength value is traceable to the CIE127-2007 compliant national standards.

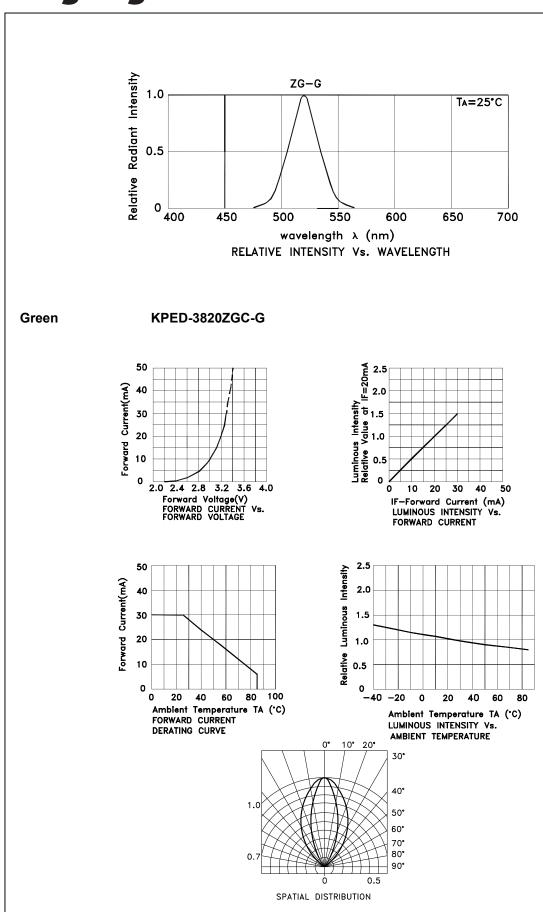
Absolute Maximum Ratings at TA=25°C

Parameter	Green	Units		
Power dissipation	120	mW		
DC Forward Current	30	mA		
Peak Forward Current [1]	100	mA		
Reverse Voltage	5	V		
Operating Temperature	-40°C To +85°C			
Storage Temperature	-40°C To +85°C			

Note:

1. 1/10 Duty Cycle, 0.1ms Pulse Width.

SPEC NO: DSAJ9260 **REV NO: V.4B** DATE: MAR/18/2013 PAGE: 2 OF 5 APPROVED: WYNEC **CHECKED: Allen Liu** DRAWN: Y.Liu ERP: 1203010181



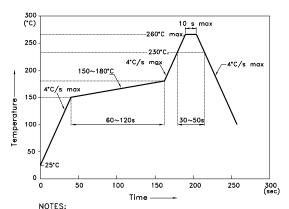
 SPEC NO: DSAJ9260
 REV NO: V.4B
 DATE: MAR/18/2013
 PAGE: 3 OF 5

 APPROVED: WYNEC
 CHECKED: Allen Liu
 DRAWN: Y.Liu
 ERP: 1203010181

KPED-3820ZGC-G

Reflow soldering is recommended and the soldering profile is shown below. Other soldering methods are not recommended as they might cause damage to the product.

Reflow Soldering Profile For Lead-free SMT Process.



- NOTES:

 1.We recommend the reflow temperature 245°C(+/-5°C). The maximum soldering temperature should be limited to 260°C.

 2.Don't cause stress to the epoxy resin while it is exposed to high temperature.
 - to high temperature.

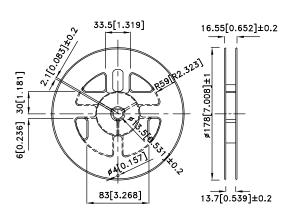
 3.Number of reflow process shall be 2 times or less.

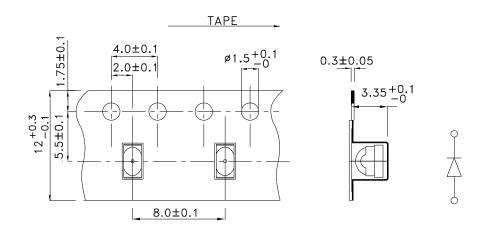
Recommended Soldering Pattern (Units: mm; Tolerance: ± 0.1)

2.4 2.4

Tape Dimensions (Units : mm)

Reel Dimension



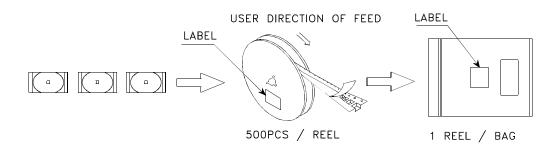


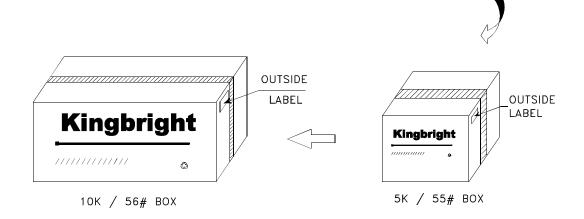
 SPEC NO: DSAJ9260
 REV NO: V.4B
 DATE: MAR/18/2013
 PAGE: 4 OF 5

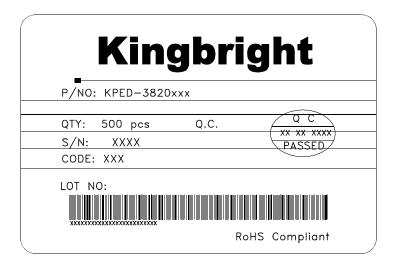
 APPROVED: WYNEC
 CHECKED: Allen Liu
 DRAWN: Y.Liu
 ERP: 1203010181

PACKING & LABEL SPECIFICATIONS

KPED-3820ZGC-G







Detailed application notes are listed on our website. http://www.kingbright.com/application notes

SPEC NO: DSAJ9260 APPROVED: WYNEC REV NO: V.4B CHECKED: Allen Liu DATE: MAR/18/2013 DRAWN: Y.Liu PAGE: 5 OF 5 ERP: 1203010181