

3.8x2.0mm DOME LENS SMD CHIP LED LAMP

Part Number: KPED-3820SURCK Hyper Red

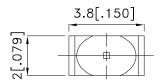
Features

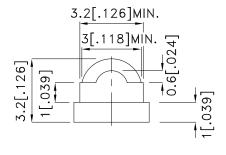
- 3.8mmx2.0mm SMT LED, 3.2mm thickness.
- Low power consumption.
- Ideal for backlight and indicator.
- Various colors and lens types available.
- Package : 500pcs / reel.
- Moisture sensitivity level : level 3.
- RoHS compliant.

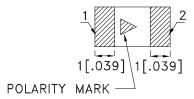
Description

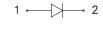
The Hyper Red source color devices are made with Al-GaInP on GaAs substrate Light Emitting Diode.

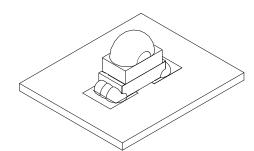
Package Dimensions













- 1. All dimensions are in millimeters (inches).
- 2. Tolerance is $\pm 0.2(0.008")$ unless otherwise noted.
- The specifications, characteristics and technical data described in the datasheet are subject to change without prior notice.
 The device has a single mounting surface. The device must be mounted according to the specifications.

DATE: MAR/18/2013 SPEC NO: DSAB1183 **REV NO: V.17A** PAGE: 1 OF 5 CHECKED: Allen Liu APPROVED: WYNEC DRAWN: Y.Liu ERP: 1203001185

Selection Guide

Part No.	Dice	Lens Type	lv (mcd) [2] @ 20mA		Viewing Angle [1]
	2.00	20.10 1 7 7 0	Min.	Тур.	201/2
KPED-3820SURCK			400	700	60°(H)
	Hyper Red (AlGaInP)	Water Clear	*120 *350	35°(V)	

- Notes:
 1. 01/2 is the angle from optical centerline where the luminous intensity is 1/2 of the optical peak value.
 2. Luminous intensity/ luminous Flux: +/-15%.
 *Luminous intensity value is traceable to the CIE127-2007 compliant national standards.

Electrical / Optical Characteristics at TA=25°C

Symbol	Parameter	Device	Тур.	Max.	Units	Test Conditions
λpeak	Peak Wavelength	Hyper Red	645		nm	IF=20mA
λD [1]	Dominant Wavelength	Hyper Red	630		nm	IF=20mA
Δλ1/2	Spectral Line Half-width	Hyper Red	28		nm	IF=20mA
С	Capacitance	Hyper Red	35		pF	VF=0V;f=1MHz
VF [2]	Forward Voltage	Hyper Red	1.95	2.5	V	IF=20mA
lR	Reverse Current	Hyper Red		10	uA	V _R =5V

- 1.Wavelength: +/-1nm. 2. Forward Voltage: +/-0.1V.
- 3. Wavelength value is traceable to the CIE127-2007 compliant national standards.

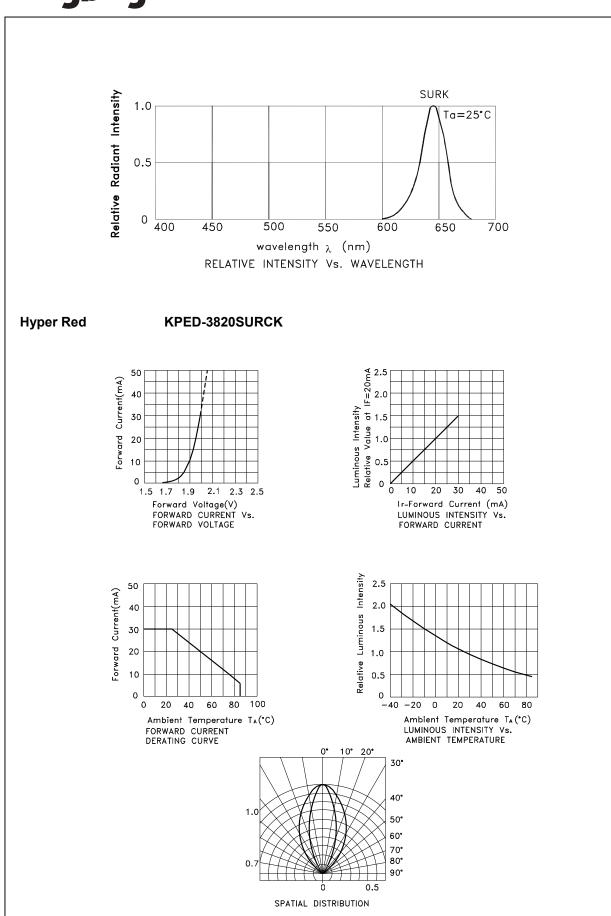
Absolute Maximum Ratings at TA=25°C

Absolute maximum ratings at 1A-20 0					
Parameter	Hyper Red	Units			
Power dissipation	75	mW			
DC Forward Current	30	mA			
Peak Forward Current [1]	185	mA			
Reverse Voltage	5	V			
Operating Temperature	-40°C To +85°C				
Storage Temperature	-40°C To +85°C				

Note:

1. 1/10 Duty Cycle, 0.1ms Pulse Width.

SPEC NO: DSAB1183 **REV NO: V.17A DATE: MAR/18/2013** PAGE: 2 OF 5 APPROVED: WYNEC **CHECKED: Allen Liu** DRAWN: Y.Liu ERP: 1203001185



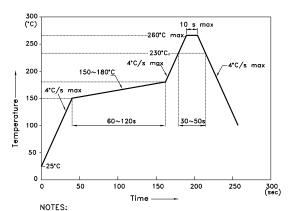
 SPEC NO: DSAB1183
 REV NO: V.17A
 DATE: MAR/18/2013
 PAGE: 3 OF 5

 APPROVED: WYNEC
 CHECKED: Allen Liu
 DRAWN: Y.Liu
 ERP: 1203001185

KPED-3820SURCK

Reflow soldering is recommended and the soldering profile is shown below. Other soldering methods are not recommended as they might cause damage to the product.

Reflow Soldering Profile For Lead-free SMT Process.



- NOTES:

 1.We recommend the reflow temperature 245°C(+/-5°C). The maximum soldering temperature should be limited to 260°C.

 2.Don't cause stress to the epoxy resin while it is exposed to high temperature.

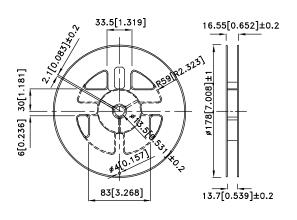
 3.Number of reflow process shall be 2 times or less.

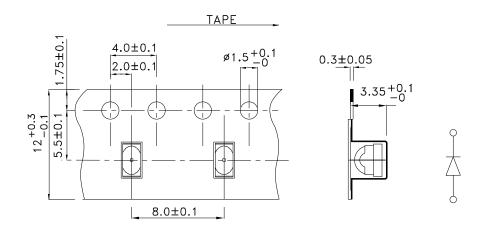
Recommended Soldering Pattern (Units: mm; Tolerance: ± 0.1)

3.8

Tape Dimensions (Units: mm)

Reel Dimension

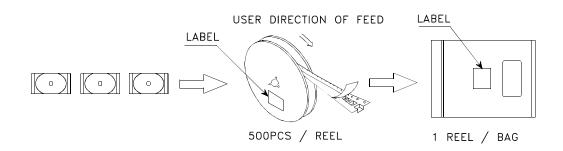


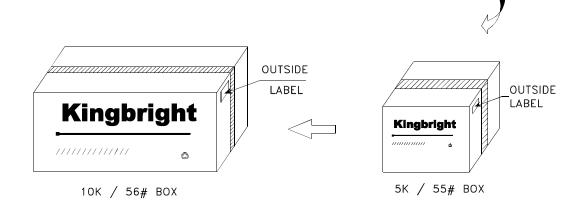


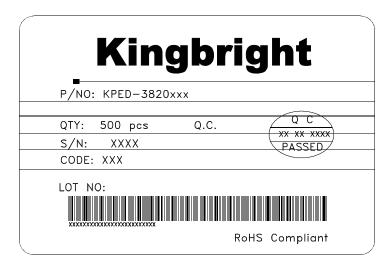
SPEC NO: DSAB1183 **REV NO: V.17A DATE: MAR/18/2013** PAGE: 4 OF 5 APPROVED: WYNEC **CHECKED: Allen Liu** DRAWN: Y.Liu ERP: 1203001185

PACKING & LABEL SPECIFICATIONS

KPED-3820SURCK







Detailed application notes are listed on our website. http://www.kingbright.com/application_notes

SPEC NO: DSAB1183 APPROVED: WYNEC REV NO: V.17A CHECKED: Allen Liu DATE: MAR/18/2013 DRAWN: Y.Liu PAGE: 5 OF 5 ERP: 1203001185