## 3.5 x2.8mm SMD CHIP LED LAMP

Part Number: KPED-3528ZGC-G Green



ATTENTION OBSERVE PRECAUTIONS FOR HANDLING ELECTROSTATIC DISCHARGE SENSITIVE DEVICES

#### Features

- Single color.
- Suitable for all SMT assembly and solder process.
- Ideal for backlighting.
- Available on tape and reel.
- Package: 500pcs / reel.
- Moisture sensitivity level : level 3.
- RoHS compliant.

#### Description

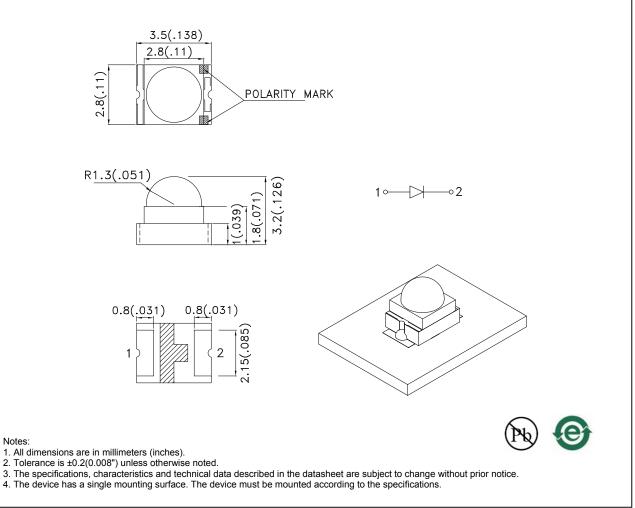
The Green source color devices are made with InGaN Light Emitting Diode.

Static electricity and surge damage the LEDS.

It is recommended to use a wrist band or anti-electrostatic glove when handling the LEDs.

All devices, equipment and machinery must be electrically grounded.

### Package Dimensions



SPEC NO: DSAJ9259 APPROVED: WYNEC REV NO: V.5B CHECKED: Allen Liu DATE: MAR/18/2013 DRAWN: Y.Liu PAGE: 1 OF 5 ERP: 1203010173

### Salaatian Cuida

Selection Guide					
Part No.	Dice	•		:d) [2] 0mA	Viewing Angle [1]
			Min.	Тур.	201/2
KPED-3528ZGC-G	Green (InGaN)	Water Clear	1900	3200	40°

Notes:

1.  $\theta$ 1/2 is the angle from optical centerline where the luminous intensity is 1/2 of the optical peak value.

2. Luminous intensity/ luminous Flux: +/-15%.

3. Luminous intensity value is traceable to the CIE127-2007 compliant national standards.

#### Electrical / Optical Characteristics at TA=25°C

Symbol	Parameter	Device	Тур.	Max.	Units	Test Conditions
λpeak	Peak Wavelength	Green	520		nm	I⊧=20mA
λD [1]	Dominant Wavelength	Green	525		nm	I⊧=20mA
Δλ1/2	Spectral Line Half-width	Green	35		nm	I⊧=20mA
С	Capacitance	Green	100		pF	VF=0V;f=1MHz
VF [2]	Forward Voltage	Green	3.2	4	V	I⊧=20mA
lr	Reverse Current	Green		50	uA	Vr=5V

Notes:

1.Wavelength: +/-1nm.

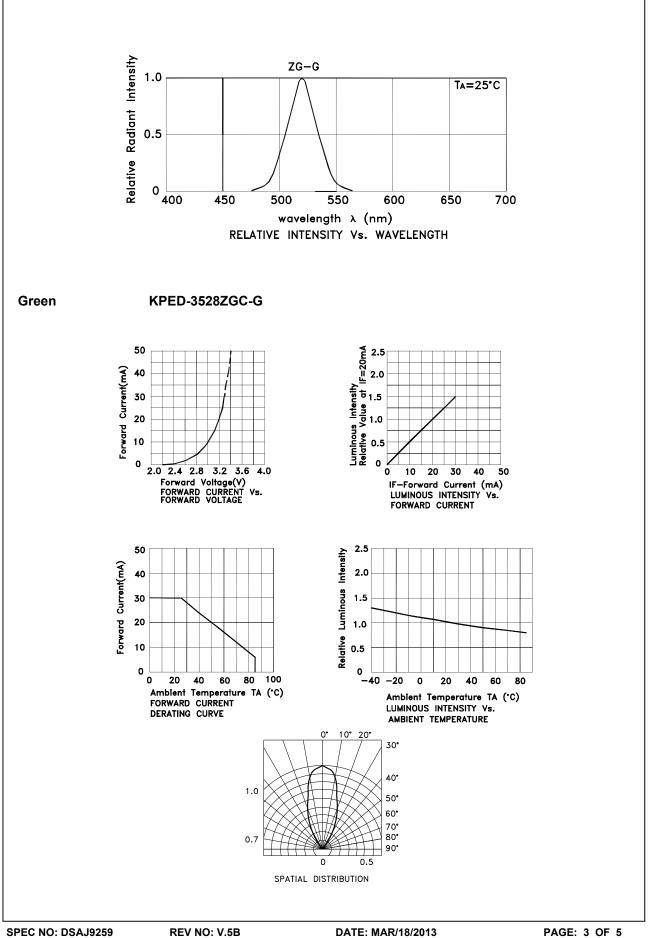
Forward Voltage: +/-0.1V.
Wavelength value is traceable to the CIE127-2007 compliant national standards.

#### Absolute Maximum Ratings at TA=25°C

Parameter	Green	Units	
Power dissipation	120	mW	
DC Forward Current	30	mA	
Peak Forward Current [1]	100	mA	
Reverse Voltage	5	V	
Operating Temperature	-40°C To +85°C		
Storage Temperature	-40°C To +85°C		

Note:

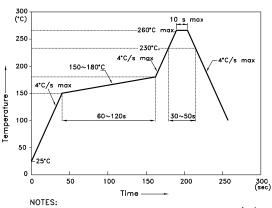
1. 1/10 Duty Cycle, 0.1ms Pulse Width.



## KPED-3528ZGC-G

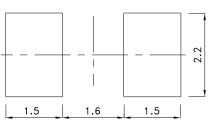
Reflow soldering is recommended and the soldering profile is shown below. Other soldering methods are not recommended as they might cause damage to the product.

Reflow Soldering Profile For Lead-free SMT Process.



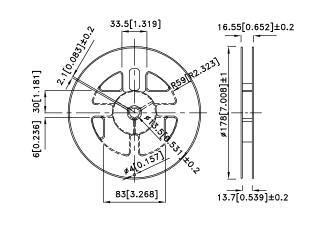
NOTES: 1.We recommend the reflow temperature 245°C(+/-5°C).The maximum soldering temperature should be limited to 260°C. 2.Don't cause stress to the epoxy resin while it is exposed to high temperature. 3.Number of reflow process shall be 2 times or less.

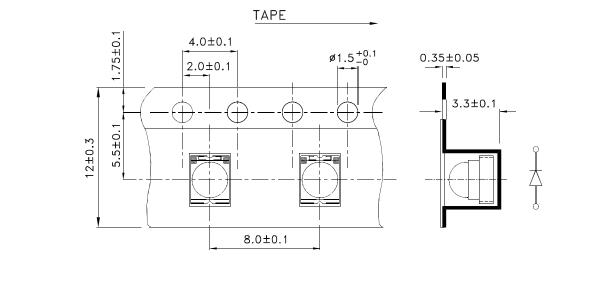
**Recommended Soldering Pattern** (Units : mm; Tolerance: ± 0.1)



**Tape Dimensions** (Units : mm)







**REV NO: V.5B CHECKED: Allen Liu**  DATE: MAR/18/2013 DRAWN: Y.Liu

PAGE: 4 OF 5 ERP: 1203010173

