

## 3.5 x2.8mm SMD CHIP LED LAMP

Part Number: KPED-3528CGCK Green

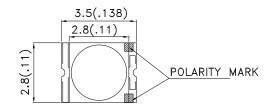
## **Features**

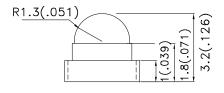
- Single color.
- Suitable for all SMT assembly and solder process.
- Ideal for backlighting.
- Available on tape and reel.
- Package: 500pcs / reel.
- Moisture sensitivity level : level 3.
- RoHS compliant.

## Description

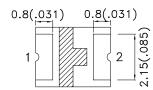
The Green source color devices are made with AlGaInP on GaAs substrate Light Emitting Diode.

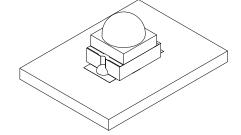
## **Package Dimensions**











APPROVED: WYNEC

- 1. All dimensions are in millimeters (inches).
- 2. Tolerance is  $\pm 0.2 (0.008")$  unless otherwise noted.
- The specifications, characteristics and technical data described in the datasheet are subject to change without prior notice.
   The device has a single mounting surface. The device must be mounted according to the specifications.

PAGE: 1 OF 5 SPEC NO: DSAC2461 **REV NO: V.10B DATE: MAR/18/2013 CHECKED: Allen Liu** DRAWN: Y.Liu ERP: 1203001124

## **Selection Guide**

| Part No.      | Dice            | Lens Type   | lv (mcd) [2]<br>@ 20mA |      | Viewing<br>Angle [1] |
|---------------|-----------------|-------------|------------------------|------|----------------------|
|               |                 | 2.          | Min.                   | Тур. | 201/2                |
| KPED-3528CGCK | Green (AlGaInP) | Water Clear | 80                     | 200  | 40°                  |

### Notes:

- 1. θ1/2 is the angle from optical centerline where the luminous intensity is 1/2 of the optical peak value.
   Luminous intensity/ luminous Flux: +/-15%.
   Luminous intensity value is traceable to the CIE127-2007 compliant national standards.

## Electrical / Optical Characteristics at TA=25°C

| Symbol | Parameter                | Device | Тур. | Max. | Units | Test Conditions    |
|--------|--------------------------|--------|------|------|-------|--------------------|
| λpeak  | Peak Wavelength          | Green  | 574  |      | nm    | IF=20mA            |
| λD [1] | Dominant Wavelength      | Green  | 570  |      | nm    | IF=20mA            |
| Δλ1/2  | Spectral Line Half-width | Green  | 20   |      | nm    | IF=20mA            |
| С      | Capacitance              | Green  | 15   |      | pF    | VF=0V;f=1MHz       |
| VF [2] | Forward Voltage          | Green  | 2.1  | 2.5  | V     | IF=20mA            |
| lr     | Reverse Current          | Green  |      | 10   | uA    | V <sub>R</sub> =5V |

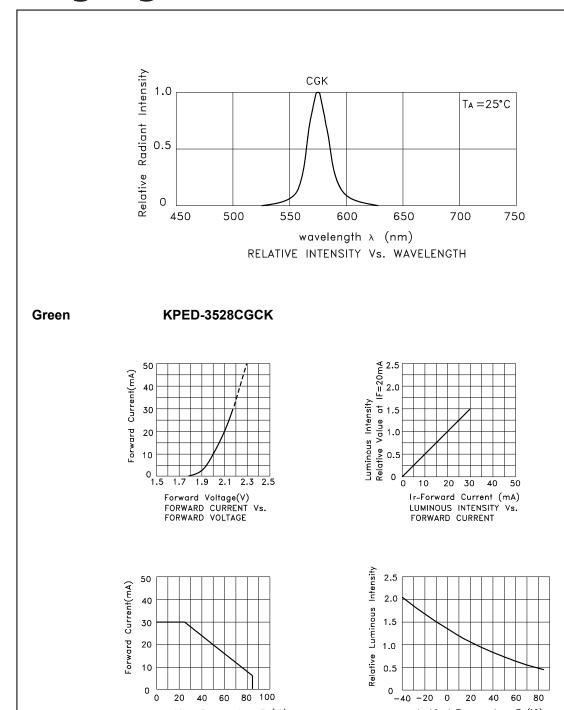
- Notes:
  1.Wavelength: +/-1nm.
  2. Forward Voltage: +/-0.1V.
  3. Wavelength value is traceable to the CIE127-2007 compliant national standards.

## Absolute Maximum Ratings at TA=25°C

| Parameter                | Green          | Units |  |
|--------------------------|----------------|-------|--|
| Power dissipation        | 75             | mW    |  |
| DC Forward Current       | 30             | mA    |  |
| Peak Forward Current [1] | 150            | mA    |  |
| Reverse Voltage          | 5              | V     |  |
| Operating Temperature    | -40°C To +85°C |       |  |
| Storage Temperature      | -40°C To +85°C |       |  |

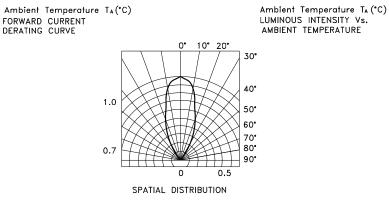
1. 1/10 Duty Cycle, 0.1ms Pulse Width.

SPEC NO: DSAC2461 REV NO: V.10B **DATE: MAR/18/2013** PAGE: 2 OF 5 APPROVED: WYNEC **CHECKED: Allen Liu** DRAWN: Y.Liu ERP: 1203001124



80 100

20 40 60



0 20 40

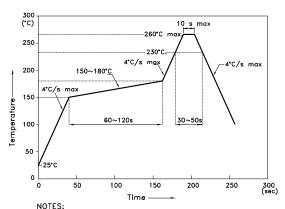
80 60

SPEC NO: DSAC2461 REV NO: V.10B DATE: MAR/18/2013 PAGE: 3 OF 5 APPROVED: WYNEC **CHECKED: Allen Liu** DRAWN: Y.Liu ERP: 1203001124

## KPED-3528CGCK

Reflow soldering is recommended and the soldering profile is shown below. Other soldering methods are not recommended as they might cause damage to the product.

Reflow Soldering Profile For Lead-free SMT Process.



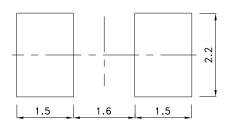
- NOTES:

  1.We recommend the reflow temperature 245°C(+/-5°C). The maximum soldering temperature should be limited to 260°C.

  2.Don't cause stress to the epoxy resin while it is exposed to high temperature.
  - to high temperature.

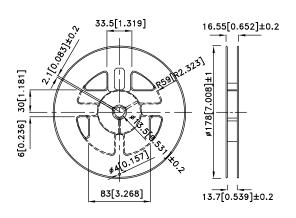
    3.Number of reflow process shall be 2 times or less.

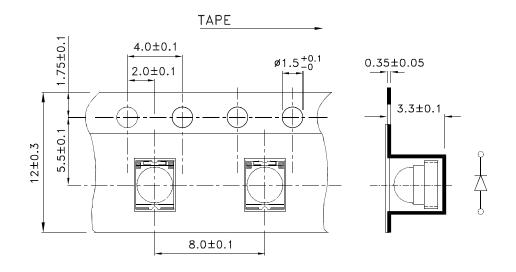
## Recommended Soldering Pattern (Units: mm; Tolerance: ± 0.1)



## Tape Dimensions (Units : mm)

## **Reel Dimension**



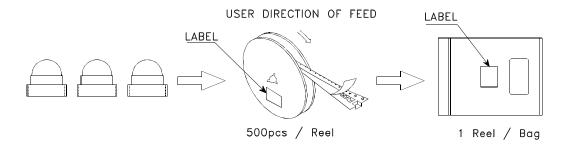


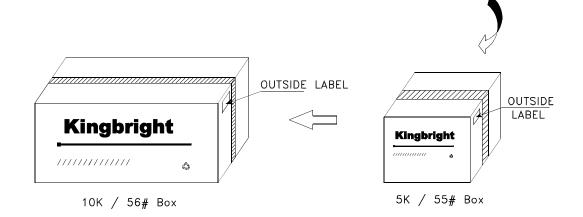
 SPEC NO: DSAC2461
 REV NO: V.10B
 DATE: MAR/18/2013
 PAGE: 4 OF 5

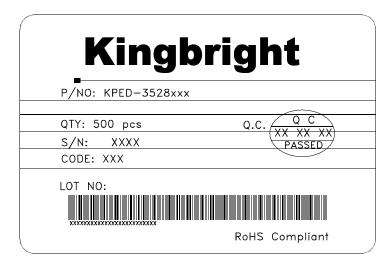
 APPROVED: WYNEC
 CHECKED: Allen Liu
 DRAWN: Y.Liu
 ERP: 1203001124

## **PACKING & LABEL SPECIFICATIONS**

## KPED-3528CGCK







Detailed application notes are listed on our website. http://www.kingbright.com/application\_notes

SPEC NO: DSAC2461 APPROVED: WYNEC REV NO: V.10B CHECKED: Allen Liu DATE: MAR/18/2013 DRAWN: Y.Liu PAGE: 5 OF 5 ERP: 1203001124