3.2x2.4mm SMD CHIP LED LAMP

Part Number: KPD-3224QBC-G Blue



ATTENTION OBSERVE PRECAUTIONS FOR HANDLING **ELECTROSTATIC** DISCHARGE

SENSITIVE **DEVICES**

Features

- 3.2x2.4mm SMT LED, 2.4mm thickness.
- Low power consumption.
- Ideal for backlight and indicator.
- Various colors and lens types available.
- Package: 1500pcs / reel.
- Moisture sensitivity level : level 3.
- RoHS compliant.

Description

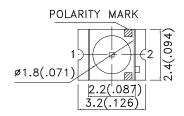
The Blue source color devices are made with InGaN Light Emitting Diode.

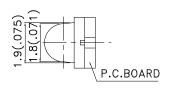
Static electricity and surge damage the LEDS.

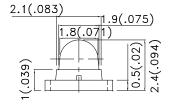
It is recommended to use a wrist band or anti-electrostatic glove when handling the LEDs.

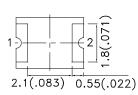
All devices, equipment and machinery must be electrically grounded.

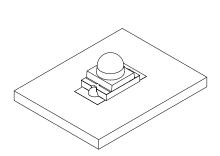
Package Dimensions











SPEC NO: DSAJ9291

APPROVED: WYNEC

- 1. All dimensions are in millimeters (inches).
- 2. Tolerance is $\pm 0.1(0.004")$ unless otherwise noted.
- The specifications, characteristics and technical data described in the datasheet are subject to change without prior notice.
 The device has a single mounting surface. The device must be mounted according to the specifications.

PAGE: 1 OF 5 **REV NO: V.5B** DATE: AUG/16/2012 CHECKED: Allen Liu DRAWN: F.Cui ERP: 1203010170

Selection Guide

Part No.	Dice	Lens Type	lv (mcd) [2] @ 20mA		Viewing Angle [1]
		,	Min.	Тур.	201/2
KPD-3224QBC-G	Blue (InGaN)	Water Clear	700	1400	20°

- 1. θ 1/2 is the angle from optical centerline where the luminous intensity is 1/2 of the optical peak value.
- Luminous intensity/ luminous Flux: +/-15%.
 Luminous intensity value is traceable to the CIE127-2007 compliant national standards.

Electrical / Optical Characteristics at TA=25°C

Symbol	Parameter	Device	Тур.	Max.	Units	Test Conditions
λpeak	Peak Wavelength	Blue	461		nm	IF=20mA
λD [1]	Dominant Wavelength	Blue	465		nm	I=20mA
Δλ1/2	Spectral Line Half-width	Blue	25		nm	IF=20mA
С	Capacitance	Blue	100		pF	VF=0V;f=1MHz
VF [2]	Forward Voltage	Blue	3.3	4	V	I=20mA
lR	Reverse Current	Blue		50	uA	V _R =5V

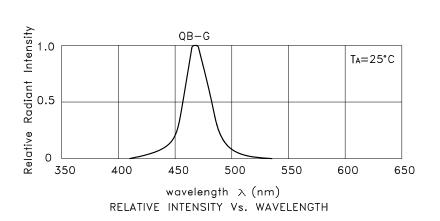
- 1.Wavelength: +/-1nm.
- Forward Voltage: +/-0.1V.
 Wavelength value is traceable to the CIE127-2007 compliant national standards.

Absolute Maximum Ratings at TA=25°C

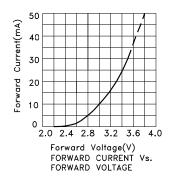
Parameter	Blue	Units	
Power dissipation	120	mW	
DC Forward Current	30	mA	
Peak Forward Current [1]	150	mA	
Reverse Voltage	5	V	
Operating Temperature	-40°C To +85°C		
Storage Temperature	-40°C To +85°C		

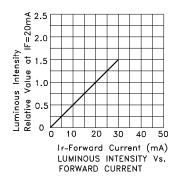
1. 1/10 Duty Cycle, 0.1ms Pulse Width.

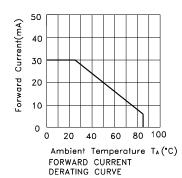
SPEC NO: DSAJ9291 **REV NO: V.5B** DATE: AUG/16/2012 PAGE: 2 OF 5 APPROVED: WYNEC **CHECKED: Allen Liu** DRAWN: F.Cui ERP: 1203010170

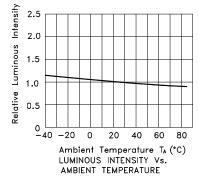


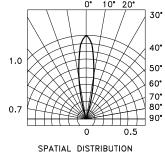
Blue KPD-3224QBC-G











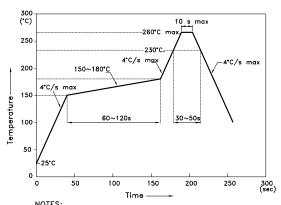
 SPEC NO: DSAJ9291
 REV NO: V.5B
 DATE: AUG/16/2012
 PAGE: 3 OF 5

 APPROVED: WYNEC
 CHECKED: Allen Liu
 DRAWN: F.Cui
 ERP: 1203010170

KPD-3224QBC-G

Reflow soldering is recommended and the soldering profile is shown below. Other soldering methods are not recommended as they might cause damage to the product.

Reflow Soldering Profile For Lead-free SMT Process.



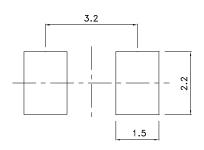
- NOTES:

 1.We recommend the reflow temperature 245°C(+/-5°C). The maximum soldering temperature should be limited to 260°C.

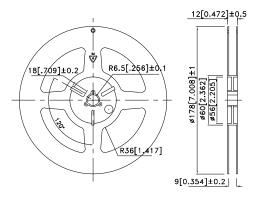
 2.Don't cause stress to the epoxy resin while it is exposed to high temperature.
- to high temperature.

 3.Number of reflow process shall be 2 times or less.

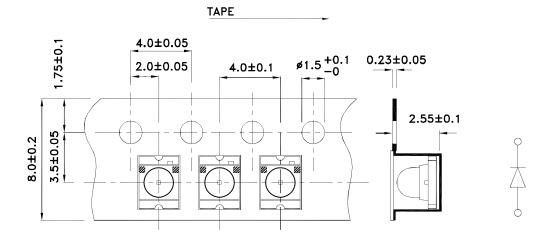
Recommended Soldering Pattern (Units: mm; Tolerance: ± 0.1)



Reel Dimension



Tape Dimensions (Units : mm)

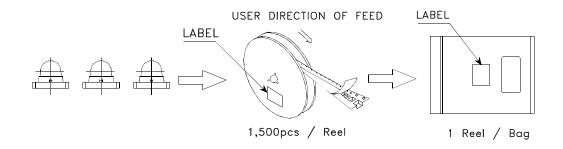


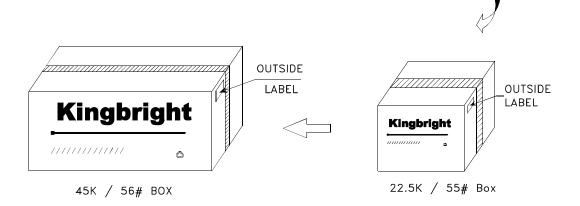
 SPEC NO: DSAJ9291
 REV NO: V.5B
 DATE: AUG/16/2012
 PAGE: 4 OF 5

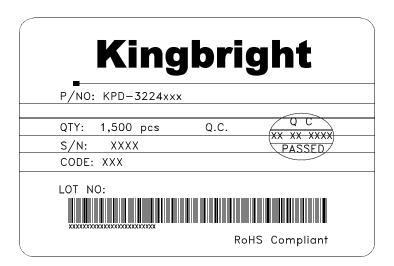
 APPROVED: WYNEC
 CHECKED: Allen Liu
 DRAWN: F.Cui
 ERP: 1203010170

PACKING & LABEL SPECIFICATIONS

KPD-3224QBC-G







Detailed application notes are listed on our website. http://www.kingbright.com/application_notes

SPEC NO: DSAJ9291 APPROVED: WYNEC REV NO: V.5B CHECKED: Allen Liu DATE: AUG/16/2012 DRAWN: F.Cui PAGE: 5 OF 5 ERP: 1203010170