

2.0x1.25mm SMD CHIP LED LAMP

Part Number: KP-2012YC Yellow

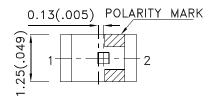
Features

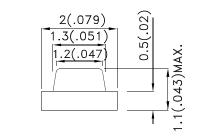
- 2.0mmx1.25mm SMT LED,1.1mm thickness.
- Low power consumption.
- Wide viewing angle.
- Ideal for backlight and indicator.
- Various colors and lens types available.
- Package: 2000pcs / reel.
- Moisture sensitivity level : level 3.
- RoHS compliant.

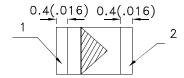
Description

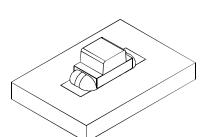
The Yellow source color devices are made with Gallium Arsenide Phosphide on Gallium Phosphide Yellow Light Emitting Diode.

Package Dimensions









Notes:

- All dimensions are in millimeters (inches).
 Tolerance is ±0.1(0.004") unless otherwise noted.
- 3. The specifications, characteristics and technical data described in the datasheet are subject to change without prior notice.

 4. The device has a single mounting surface. The device must be mounted according to the specifications.

DATE: SEP/29/2010 SPEC NO: DSAA5109 **REV NO: V.14** PAGE: 1 OF 5 APPROVED: WYNEC **CHECKED: Allen Liu** ERP: 1203000213 DRAWN: J.Yu

Selection Guide

Part No.	Dice	Iv (mcd) [2] Dice		,	Viewing Angle [1]
		,	Min.	Тур.	201/2
KP-2012YC	Yellow (GaAsP/GaP)	Water Clear	5	8	120°

- 1. θ1/2 is the angle from optical centerline where the luminous intensity is 1/2 of the optical peak value. 2. Luminous intensity/ luminous Flux: +/-15%.

Electrical / Optical Characteristics at TA=25°C

Symbol	Parameter	Device	Тур.	Max.	Units	Test Conditions
λpeak	Peak Wavelength	Yellow	590		nm	IF=20mA
λD [1]	Dominant Wavelength	Yellow	588		nm	IF=20mA
Δλ1/2	Spectral Line Half-width	Yellow	35		nm	I=20mA
С	Capacitance	Yellow	20		pF	VF=0V;f=1MHz
VF [2]	Forward Voltage	Yellow	2.1	2.5	V	IF=20mA
IR	Reverse Current	Yellow		10	uA	V _R =5V

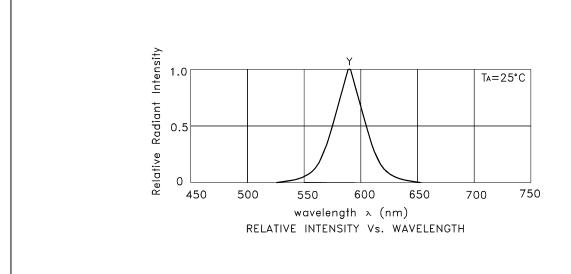
- 1.Wavelength: +/-1nm. 2. Forward Voltage: +/-0.1V.

Absolute Maximum Ratings at TA=25°C

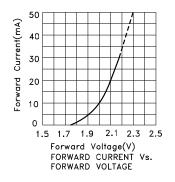
Parameter	Yellow	Units	
Power dissipation	75	mW	
DC Forward Current	30	mA	
Peak Forward Current [1]	140	mA	
Reverse Voltage	5	V	
Operating Temperature	-40°C To +85°C		
Storage Temperature	-40°C To +85°C		

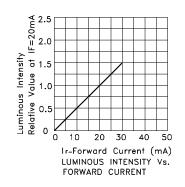
1. 1/10 Duty Cycle, 0.1ms Pulse Width.

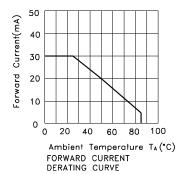
SPEC NO: DSAA5109 **REV NO: V.14** DATE: SEP/29/2010 PAGE: 2 OF 5 APPROVED: WYNEC **CHECKED: Allen Liu** DRAWN: J.Yu ERP: 1203000213

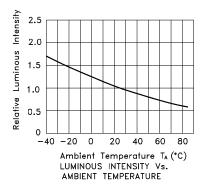


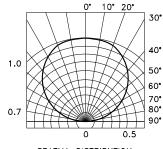
Yellow KP-2012YC











SPATIAL DISTRIBUTION

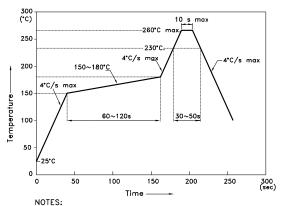
 SPEC NO: DSAA5109
 REV NO: V.14
 DATE: SEP/29/2010
 PAGE: 3 OF 5

 APPROVED: WYNEC
 CHECKED: Allen Liu
 DRAWN: J.Yu
 ERP: 1203000213

KP-2012YC

Reflow soldering is recommended and the soldering profile is shown below. Other soldering methods are not recommended as they might cause damage to the product.

Reflow Soldering Profile For Lead-free SMT Process.



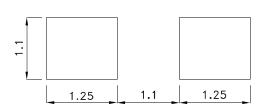
- NOTES:

 1.We recommend the reflow temperature 245°C(+/-5°C). The maximum soldering temperature should be limited to 260°C.

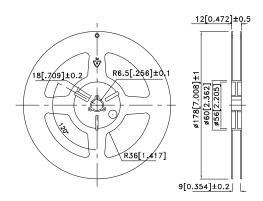
 2.Don't cause stress to the epoxy resin while it is exposed to high temperature.

 3.Number of reflow process shall be 2 times or less.

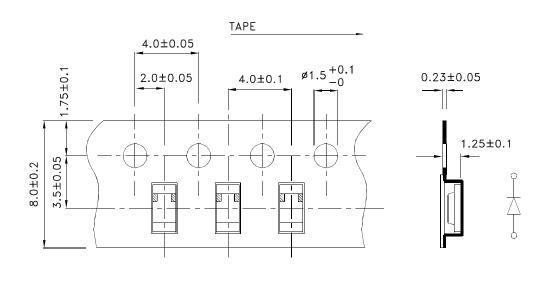
Recommended Soldering Pattern (Units: mm; Tolerance: ± 0.1)



Reel Dimension

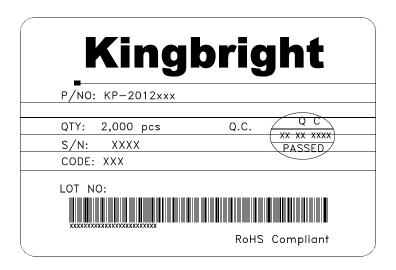


Tape Dimensions (Units: mm)



SPEC NO: DSAA5109 **REV NO: V.14 DATE: SEP/29/2010** PAGE: 4 OF 5 APPROVED: WYNEC **CHECKED: Allen Liu** DRAWN: J.Yu ERP: 1203000213

PACKING & LABEL SPECIFICATIONS KP-2012YC USER DIRECTION OF FEED LABEL -**LABEL** 2,000pcs / Reel 1 Reel / Bag OUTSIDE LABEL OUTSIDE LABEL **Kingbright Kingbright** 30K / 55# Box 60K / 56# BOX



SPEC NO: DSAA5109 APPROVED: WYNEC REV NO: V.14 CHECKED: Allen Liu DATE: SEP/29/2010 DRAWN: J.Yu PAGE: 5 OF 5 ERP: 1203000213