2.0x1.25mm SMD CHIP LED LAMP

Part Number: KP-2012QBC-F Blue



ATTENTION OBSERVE PRECAUTIONS FOR HANDLING ELECTROSTATIC DISCHARGE SENSITIVE DEVICES

Features

- 2.0mmx1.25mm SMT LED,1.1mm thickness.
- Low power consumption.
- · Wide viewing angle.
- Ideal for backlight and indicator.
- Various colors and lens types available.
- Package : 2000pcs / reel.
- Moisture sensitivity level : level 3.
- RoHS compliant.

Description

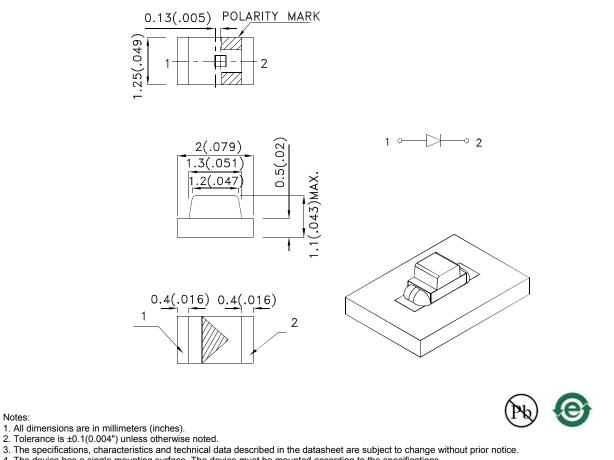
The Blue source color devices are made with InGaN Light Emitting Diode.

Static electricity and surge damage the LEDS.

It is recommended to use a wrist band or anti-electrostatic glove when handling the LEDs.

All devices, equipment and machinery must be electrically grounded.

Package Dimensions



4. The device has a single mounting surface. The device must be mounted according to the specifications.

Notes:

REV NO: V.4 CHECKED: Allen Liu DATE: AUG/17/2010 **DRAWN: C.H.Han**

PAGE: 1 OF 5 ERP: 1203010118

Selection Guide

Part No.	Dice	Lens Type	lv (mcd) [2] @ 20mA		Viewing Angle [1]
			Min.	Тур.	201/2
KP-2012QBC-F	Blue (InGaN)	WATER CLEAR	90	150	120°

Notes:

1. 01/2 is the angle from optical centerline where the luminous intensity is 1/2 of the optical peak value.
Luminous intensity/ luminous Flux: +/-15%.

Electrical / Optical Characteristics at TA=25°C

Symbol	Parameter	Device	Тур.	Max.	Units	Test Conditions
λpeak	Peak Wavelength	Blue	461		nm	I⊧=20mA
λD [1]	Dominant Wavelength	Blue	465		nm	I⊧=20mA
Δλ1/2	Spectral Line Half-width	Blue	25		nm	I⊧=20mA
С	Capacitance	Blue	100		pF	VF=0V;f=1MHz
VF [2]	Forward Voltage	Blue	3.3	4	V	I⊧=20mA
IR	Reverse Current	Blue		50	uA	VR=5V

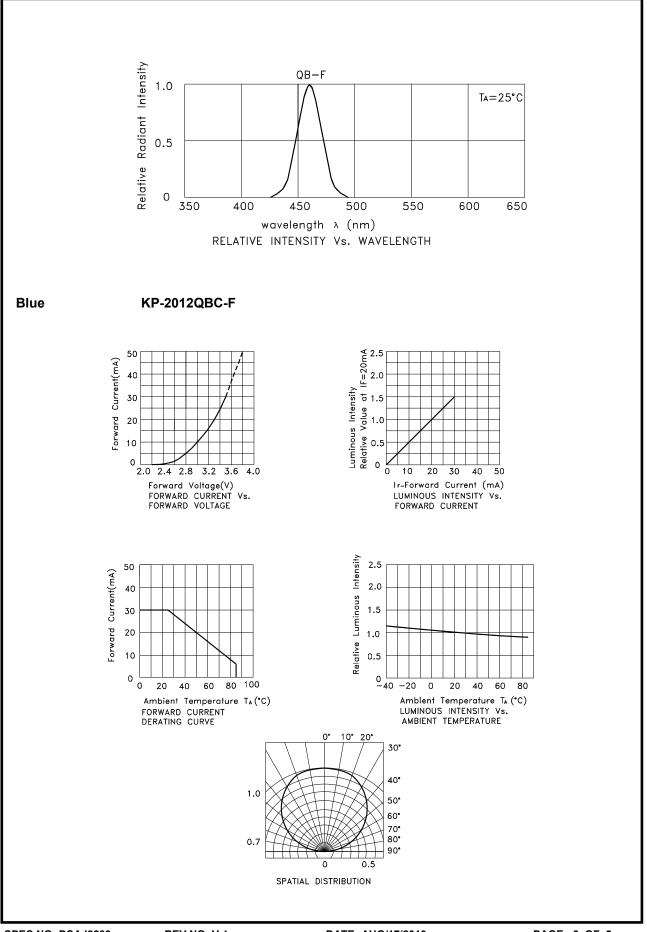
Notes:

1.Wavelength: +/-1nm. 2. Forward Voltage: +/-0.1V.

Absolute Maximum Ratings at TA=25°C

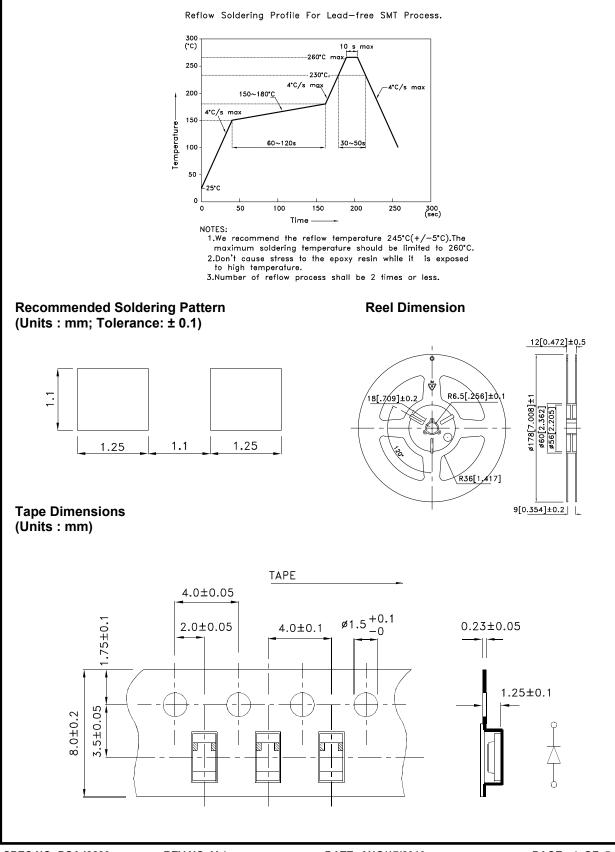
Parameter	Blue	Units	
Power dissipation	120	mW	
DC Forward Current	30	mA	
Peak Forward Current [1]	150	mA	
Reverse Voltage	5	V	
Operating Temperature	-40°C To +85°C		
Storage Temperature	-40°C To +85°C		

Note: 1. 1/10 Duty Cycle, 0.1ms Pulse Width.



KP-2012QBC-F

Reflow soldering is recommended and the soldering profile is shown below. Other soldering methods are not recommended as they might cause damage to the product.



SPEC NO: DSAJ8289 APPROVED: WYNEC REV NO: V.4 CHECKED: Allen Liu DATE: AUG/17/2010 DRAWN: C.H.Han PAGE: 4 OF 5 ERP: 1203010118

